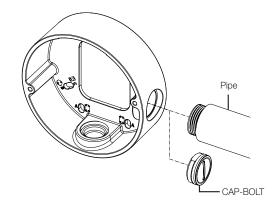


Product Overview

This product is an adaptor used to install our Vandal Dome Camera (QNV-6012R/6022R/6032R, QNV-7010R/7020R/7030R, QNV-8010R/8020R/8030R, LNV-6010R/6020R/6030R, LNV-6012R/6022R/6032R) in the electric gang box or on the wall or ceiling. (For compatible models, please visit our website.)

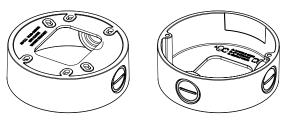
2 Remove the cap-bolt in the selected direction before inserting the pipe.



Installation Precautions

Please make sure to install on an area which is strong enough to support more than 4 times of the total weight of this product and the camera. Depending on some installation conditions, this product can be connected to 0.75" PF which is a screw peak processed pipe.

Package



MOUNT-BRACKET



SCREW-SPECIAL

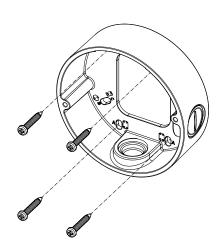
y & &



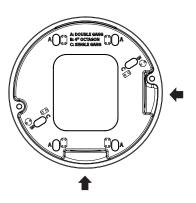
SCREW-MACHINE

Installation

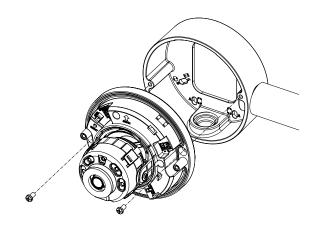
Install the mount bracket on a desired position.



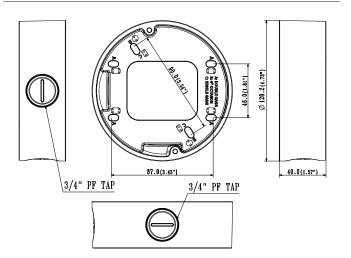
However, take into consideration the pipe insertion direction. There are two directions available for inserting the pipe.



3 Attach the case-bottom to the mount bracket.



Product Outline



Product Specifications

Weight	280g
Material	Aluminum
Operating Temperature	-50°C~60°C
Operating Humidity	0~100%

MEMO